
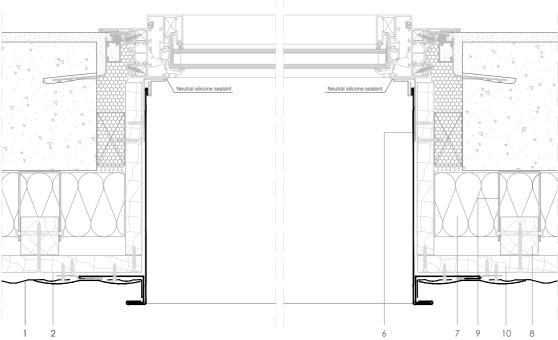


T RF 7.1.01 Horizontal window section (Vented sill).





E 15

All dimensions are indicative unless specified on the drawing Sheet thickness may be exaggerated for clarity

Notes:

- Front face of window sill can be sized to match other elements of the façade such as wall capping, corner pieces etc.
- Tiles are cut to size and their edges folded over on site to fit in with the window surrounds.
- 1. elZinc® cladding
- Membrane 2.
- Structural underlay
- Folded galvanised steel profiles
- 5. elZinc® perforated sheet
- elZinc® retention profile 6.
- 7. Insulation
- 8. Wooden batten
- 9. Wall bracket
- 10. Substrate
- 11. elZinc® Rounded Fish Scale Tile

Sistema de Gestión de Calidad Certificado nº 12 100 42 851 TMS




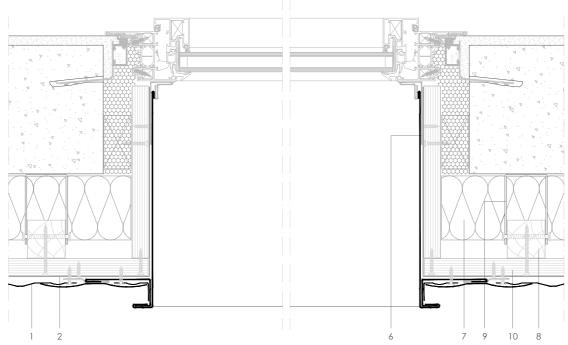






T RF 7.1.01 Horizontal window section (Vented sill).





All dimensions are indicative unless specified on the drawing Sheet thickness may be exaggerated for clarity

E 15

Notes:

- Front face of window sill can be sized to match other elements of the façade such as wall capping, corner pieces etc.
- Tiles are cut to size and their edges folded over on site to fit in with the window surrounds.
- 1. elZinc® cladding
- 2. Membrane
- 3. Structural underlay
- Folded galvanised steel profiles
- 5. elZinc® perforated sheet
- 6. elZinc® retention profile
- 7. Insulation
- 8. Wooden batten
- 9. Wall bracket
- 10. Substrate
- 11. elZinc® Rounded Fish Scale Tile